### INDIRA MAHAVIDYALAYA

KALAMB, DIST. YAVATMAL 445401

www.indiramahavidyalaya.com

AISHE ID: C-42925

Institution Track ID: MHCOGN15368

# Criterion 2 Teaching-Learning and Evaluation



KEY INDICATOR 2.6

### **Student Performance and Learning Outcome**



Metric No. 2.6.3 (QnM)

Pass percentage of Students during last five years (excluding backlog students)

Metric No. 2.6.3 Additional Information

Dr. Yashwant Moreshwar Donde Sarwajanik Shaikshanik Trust's

### INDIRA MAHAVIDYALAYA

KALAMB, DIST. YAVATMAL, MAHARASHTRA 445401

Tele. (07201) 226147/226129 NAAC Accredited B+ Grade

Mob. No. Principal- 9422867658, Vice-Principal -9420199479

Email - <u>imvkalamb@yahoo.co.in</u>
Website - <u>www.indiramahavidyalaya.com</u>

#### **DECLARATION**

This is to certify that the policy document, information, reports, true copies of the supporting documents, numerical data, etc. furnished in this file is verified by IQAC and was found correct.

Co-ordinator
IQAG
Indira Mahavidyalaya
Kalamb

Code No. 2414

### **Table of Contents**

S.No.	Particular
1	Policy Document and Mechanism for Final Year students for Better
	performance in University Exam
2	Pass Percentage Tables
3	Certified Report from Controller of Examination of the affiliating
	university Indicating Pass Percentage of Students of the final year
	(final semester) eligible for the degree program wise / year-wise.
4	Summary of Results (Summer-2023)
5	Summary of Results (Summer-2022)
6	Summary of Results (Summer-2021)
7	Summary of Results (Summer-2020)
8	Summary of Results (Summer-2019)
9	Tabulation Register of Academic Session 2022-23
10	Tabulation Register of Academic Session 2021-22
11	Tabulation Register of Academic Session 2020-21
12	Tabulation Register of Academic Session 2019-20
13	Tabulation Register of Academic Session 2018-19

Dr. Yashwant Moreshwar Donde Sarwajanik Shaikshanik Trust's

### INDIRA MAHAVIDYALAYA

KALAMB, DIST. YAVATMAL, MAHARASHTRA 445401
Tele. (07201) 226147/226129 NAAC Accredited B+ Grade

Mob. No. Principal- 9422867658, Vice-Principal -9420199479

Email - imvkalamb@yahoo.co.in Website - www.indiramahavidyalaya.com

### **Policy Document and Mechanism**

### for Final Year students for better performance in University Exam

The college has deep concern about the outgoing students to achieve high in academics, secure jobs with respectable earnings, build their careers of their choice, and integrate learning of various skills with curriculum to ensure job security. Our institution is well driven to culminate academic practices to secure sound results of each pupil in various programmes.

**External assessment** is a process of evaluating the performance of a student by Parent University. The University has clear and well-defined criteria for assessment and follows reliable and valid methods of assessment.

**Internal assessment** The College operates an effective assessment and evaluation system that aligns seamlessly with the guidelines established by the university. This evaluation process encompasses the following components: Continuous Internal Evaluation

Numerous skill based activities are executed to overcome the difficulties in the relevant subject and the weaker areas are identified and discussed with the student it promotes to bring confidence within students.

Every year, college appreciates and acknowledges the achievements of the brilliant students who have made both college and their parents proud. The college has always provided its students with a healthy and fairly competitive environment to help them grow in every sphere of activity, be it academics, sports or any other extra-curricular role. The key to a successful is to make sure that it is inclusive and celebrates the diverse accomplishments of all students. The aim is to recognize that extra talent of our students other than academics and motivate them to shine in their respective fields.

The frequent meetings of **Examination Cell** are held to plan and execute the process of internal assessment navigated by the principal.

Mentor are appointed and given charge of average students who take care of the development of students, counsel them if needed, timely observe the attendance and communicate with the parents if needed to discuss the growth of the students

- To help students to solve their concerns with appropriate support and referral available.
- To encourage inquisitiveness and interest in academic, extracurricular activity.
- Regular connections with parent/guardians and provide the information about the achievements of their wards.
- To offer a range of texts and peer guidance on difficult concept of syllabus.

- The aim of the final year is to prepare for better career options with skills and competencies that are useful in a wide range of careers. Taking this into consideration the final year students are counseled before the final examination and various model examinations are conducted.
- This can prepare students for post-graduation success by enabling them to explore the spaces they create for themselves.
- To counsel the students about career plans and job opportunities.
- The various prizes are allotted for scoring highest marks /grades in university examination.
- Providing extra facilities and academic input for better career growth.
- The students obtained various ranks in university examination in last five years.

The institution has well set mechanism for outgoing student and attachment is ensuring by the alumni engagement.

Co-ordinator IQAG Indira Mahavidyalaya

Kalamb

Code No.

### **Pass Percentage Tables**

#### 2.6.3. Pass percentage of Students during last five years

### 2.6.3.1. Number of final year students who passed the university examination year wise during the last five years

Year	2022-23	2021-22	2020-21	2019-20	2018-19
Number	282	356	439	319	188

### 2.6.3.2. Number of final year students who appeared for the university examination year wise during the last five years

Year	2022-23	2021-22	2020-21	2019-20	2018-19
Number	341	456	451	327	356

2.6	3.3 Pass percentage of St	tudents during last five	years
Year	Number of students appeared in the final year examination	Number of students passed in final year examination	Pass Percentage of student
2022-2023	341	282	82.70
2021-2022	456	356	78.07
2020-2021	451	439	97.34
20192020	327	319	97.55
2018-2019	356	188	52.81
Total	1931	1584	82.03

Certified Report from Controller Examination of the affiliating university Indicating Pass Percentage of Students of the final year (final semester) eligible for the degree program wise / year-wise.

Year	Program	No. of Students Appeared	No. of Students Passed	Pass Percentage
2018-2019	B.A.	126	49	38.89
	B.Com.	73	34	46.58
	B.Sc.	115	82	71.3
	M.A.(Marathi)	26	8	30.77
	M.Com	16	. 15	93.75
	Total	356	188	52.81
2019-2020	B.A.	75	73	97.33
	B.Com.	28	28	100
	B.Sc.	130	127	97.69
	M.A.(Marathi)	50	49	98
	M.Com	44	42	95.45
	Total	327	319	97.55
2020-2021	B.A.	71	63	88.73
	B.Com.	47	46	97.87
	B.Sc.	163	160	98.16
	M.A.(Marathi)	67	67	100
	M.Com	103	103	100
	Total	451	439	97.34
2021-2022	B.A.	115	71	61.74
	B.Com.	45	30	66.67
	B.Sc.	126	123	97.62
	M.A.(Marathi)	77	64	83.12
	M.Com	93	68	73.12
	Total	456	356	78.07
2022-2023	B.A.	89	72	80.89
1	B.Com.	17	15	88.24
	B.Sc.	90	79	87.77
	M.A.(Marathi)	60	49	81.67
	M.Com	85	67	78.82
	Total	341	282	82.70

Deputy Registrar (Enrolment) Sant Gadgebaba Amravati University Principal Indira Mahavidyalaya Kalamb, Dist. Yavatmal

### **Summary of Results (Summer-2023)**

Certified by controller of Examinations (COE)/ Deputy-Register (Enrollment), Sant Gadge Amaravati University, Amaravti & Principal, Indira Mahavidyalaya, Kalamb.

#### **Session 2022-2023**

Program Code	Program Name	Number of students appeared in the final year examination	Number of students passed in final year examination	Pass Percentage of student
PUG001	B.A.	89	72	80.90
PUG002	B.Com.	17	15	88.24
PUG003	B.Sc.	90	79	87.78
PPG001	M.A.(Marathi)	60	49	81.67
PPG002	M.Com.	85	67	78.82
		341	282	82.70

PRINCIPAL Indira Mahavidyalaya Kalamb Dist. Yavatmal

### **Summary of Results (Summer-2022)**

Certified by controller of Examinations (COE)/ Deputy-Register (Enrollment), Sant Gadge Amaravati University, Amaravti & Principal, Indira Mahavidyalaya, Kalamb.

#### Session 2021-2022

Program Code	Program Name	Number of students appeared in the final year examination	Number of students passed in final year examination	Pass Percentage of student
PUG001	B.A.	115	71	61.74
PUG002	B.Com.	45	30	66.67
PUG003	B.Sc.	126	123	97.62
PPG001	M.A.(Marathi)	77	64	83.12
PPG002	M.Com.	93	68	73.12
		456	356	78.07

PRINCIPAL Indira Mahavidyalaya

Kalamb Dist. Yavatmal

### **Summary of Results (Summer-2021)**

Certified by controller of Examinations (COE)/ Deputy-Register (Enrollment), Sant Gadge Amaravati University, Amaravti & Principal, Indira Mahavidyalaya, Kalamb.

#### Session 2020-2021

Program Code	Program Name	Number of students appeared in the final year examination	Number of students passed in final year examination	Pass Percentage of student		
PUG001	B.A.	71	63	88.73		
PUG002	B.Com.	47	46	97.87		
PUG003	B.Sc.	163	160	98.16		
PPG001	M.A.(Marathi)	67	67	100.00		
PPG002	M.Com.	103	103	100.00		
		451	439	97.34		

PRINCIPAL Indira Mahavidyalaya

Kalamb Dist. Yavatmal

### **Summary of Results (Summer-2020)**

Certified by controller of Examinations (COE)/ Deputy-Register (Enrollment), Sant Gadge Amaravati University, Amaravti & Principal, Indira Mahavidyalaya, Kalamb.

### Session 2019-2020

Program Code	Program Name	Number of students appeared in the final year examination	Number of students passed in final year examination	Pass Percentage of student
PUG001	B.A.	75	73	97.33
PUG002	B.Com.	28	28	100.00
PUG003	B.Sc	130	127	97.69
PPG001	M.A.(Marathi)	50	49	98.00
PPG002	M.Com.	44	42	95.45
		327	319	97.55

PRINCIPAL Indira Mahavidyalaya

Kalamb Dist. Yavatmal

### **Summary of Results (Summer-2019)**

Certified by controller of Examinations (COE)/ Deputy-Register (Enrollment), Sant Gadge Amaravati University, Amaravti & Principal, Indira Mahavidyalaya, Kalamb.

### Session 2018-2019

Program Code	Program Name	Number of students appeared in the final year examination	Number of students passed in final year examination	Pass Percentage of student
PUG001	B.A.	126	49	38.89
PUG002	B.Com.	73	34	46.58
PUG003	B.Sc.	115	82	71.30
PPG001	M.A.(Marathi)	26	8	30.77
PPG002	M.Com.	16	15	93.75
		356	188	52.81

PRINCIPAL
Indira Mahavidyalaya
Kalamb Dist, Yavatmal

## Tabulation Register of Academic Session 2022-23

### Tabulation Register of BA.III Sem VI Summer 2023

Sant Gadge Baba Amravati University  College Code & Name: - 0 414 - Indira Arts and Comme					erce Coll	Tabulation Register B.A. PART-III(SEMESTER-VI) SUMMER 2023						Date : 01/07/2023 Page No:16			
Roll No. Name of the Candidate Remarks in Committee Roll No. Cen CatClg Med Sex Sub3 Sub5 Sub7 Sub9 Sub11					9,000		G.P. Grade	Sub2 Sub4 Sub6 Sub8 Sub10 Sub12		G.P.	Mark Obt. Out Of 500 Grade	Aggr Total Result	Div.		
						RE	SULT STA	TISTICS FOR THE	COLLEGE						
Appeared Pass Pass %	Total 89 72 80.89	Fresh 89 72 80.89 Subjectv 1004 1011 1052 1111 1025 1024	1 1 1 2 1 5	47 89 89 29 33 39	39 8 85 9 87 9 27 9 32 9 37 9	Division 1st 2nd 3rd d And Pass 82.98 95.51 97.75 93.10 96.97 94.87 97.30	% 62.92 17.97 0	Result Witl By Office V At Tabulat Unfair Mea By Enroll N By ATKT N	V/O 0 ion W/T 2 ans W/U 0 lo W/E 0	Failure Deleted With Exemption	0 15				

1001 ENGLISH 1011 MARATHI 1012 HINDI 1013 SUPPLEMENTARY ENGLISH 1014 URDU 1015 SANSKRIT 1016 PALI & PRAKRIT 1021 HISTORY 1022 ECONOMICS 1023 PHILOSOPHY 1024 SOCIOLOGY 1025 POLITICAL SCIENCE 1026 COMMUNITY DEVELOPMENT & EXTENSION 1027 CO-OPERATION 1028 RASHTRA SANT TUKODJI THOUGHTS 1029 FOUNDATION OF LIBRARY & INFORMATION SCIENCE 1030 HUMAN RIGHT 1031 RURAL DEVELOPMENT 1032 FUNCTIONAL HINDI 1034 PUBLIC ADMINISTRATION 1051 ENGLISH LITERATURE 1052 MARATHI LITERATURE 1055 HINDI LITERATURE 1054 URDU LITERATURE 1055 PALI & PRAKRIT LITERATURE 1056 SANSKRIT LITERATURE 1057 PERSIAN LITERATURE 1111 GEOGRAPHY 1112 INDIAN MUSIC 1113 HOME ECONOMICS 1114 PSYCHOLOGY 1115 FUNCTIONAL ENGLISH 1116 EARLY CHILDHOOD CARE AND EDUCATION 1117 RURAL HANDICRAFT 1118 FOOD TECHONOLOGY 1119 APPAREL & TEXTILE DESIGNING 1120 YOGASHASTRA 1121 STATISTICS







### Tabulation Register of B.Com. III Sem VI Summer 2023

	Sant Gadge Baba Amravati University  College Code & Name : - 0 414 - Indira Arts and Commerce College						Tabulation Register B.COM. PART-III (SEMESTER-VI) SUMMER 2023						Date : 30/06/2023 Page No:4			
Roll No. Name of the EnRoll No. Cen CatClg	: Candidate	e W/H Remarks	Sub1	merce cor	iege, ione	AWD	G.P.	Grade	Sub2 Sub4 Sub6 Sub8 Sub10 Sub12			G.P.		Out Of 600	Aggr Total Result	Div.
21AC319094 SHUBHA UCHADE 414 0 414			1001 3061 3063 3067		65 1	9 9 9	7 9 7 0	B+ A+ B+ F	1011 3062 3066	30 42 44	09 19 19	8 7 7	A B+ B+	388	FAIL	
Previous Sem Marks - 21AC319086 LALIT AV 414 0 414	'INASH KAI		1001 3061 3063 3067		33 1	9	7 5 7 5	B+ C B+ C	1011 3062 3066	22 38 39	10 19 19	7 6 6	B+ B B	345	PASS 5.95	
Previous Sem Marks -	342 /600	57%				RESULT S	TATISTIC	S FOR THE	COLLEGE							
Appeared Pass Pass %	17 15 88.23	17 15	xm Boy 0 8 0 6 0 75	9 9 100	Division 1st 2nd 3rd	41.17 47.05 0	F E A	Result With By Office V At Tabulati Unfair Mea	held	De	lure leted th Exemptic	0 on 2				
		1001 1011 3061 3062 3063 3066 3067	17 17 17 17 17 17	16 16 17 1 16 16	94.12 94.12 00.00 94.12 94.12 94.12 38.24		E	3y ATKT N∙	bW/A 9							

1001 English 1011 Marathi 1012 Hindi 1013 Supplementary English 1014 Urdu 1015 Sanskrit 1016 Pali & Prakrit 3061 Management Accounting 3062 Economics Of Development 3063 Company Law 3064 Process Business-II 3065 Co-operative Business-II 3066 Indian Insurance System-II 3067 Indian Banking System-II 3068 Internet & Www-II 3069 E-Commerce-II





### Tabulation Register of B.Sc.III Sem VI Summer 2023

Sant Gadge Baba Ar	mravati U	Iniversity				B.Sc		ulation Register EMESTER-VI) Summer 2023		Date : 24/06/2023 Page No:19
College Code & Nan	103141040504004	The state of the s	a Arts ar	nd Comm	erce Coll	ege, KALAI	МВ			
Roll No. Name of the Mother's No EnRoll No. Cen CatClg	ame	Rer	marks Su Su Su Su	ub1 ub3 ub5 ub7 ub9 ub11				Sub2 Sub4 Sub6 Sub8 Sub10 Sub12		Mark Obt. Aggr Total 450 Result Div. 1700 / 2700
First Sem - 238 / 450		Second	Sem - 2	58 / 450	Т	hird Sem -	323 / 450	Forth Sem - 382 / 450	Fifth Sem - 243 / 450	First Division
Appeared Pass Pass %	Total 90 79 87.77	Fresh 90 79 87.77 Subjects	Exm 0 0 0 0 wise Stat	Boys 38 32 84.21 tistics Of a	Girls 52 47 90.38 Appeared	RE Division 1st 2nd 3rd d And Pass	% 55.55 32,22 0	STICS FOR THE COLLEGE  Result Withheld  By Office W/O 0  At Tabulation W/T 0  Unfair Means W/U 0  By Enroll No W/E 0  By ATKT No W/A 8	Failure Deleted 0 With Exemption 8	
		CPS ETC BOT ZOO MTH PHY CHE	T D H	30 38 38 28 26	24 8 35 9 35 9 27 9 24 9	66.21 60.00 62.11 62.11 66.43 62.31 67.50				

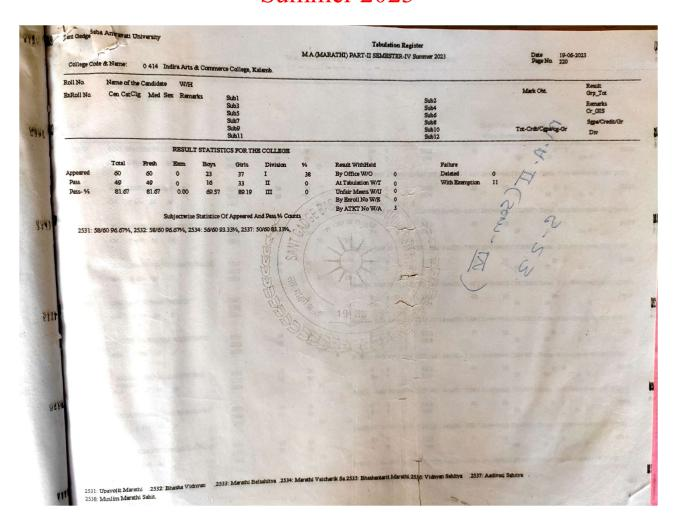
APC APICULTURE BCM BIOCHEMISTRY BFM BIO INFORMATICS BOT BOTANY BSP BIOLOGICAL TECH. & SPEC.PREP. BTC BIOTECHNOLOGY CHE CHEMISTRY CPA COMPUTER APPLICATION CPM COMPUTER MAINTAINANCE CPS COMPUTER SCIENCE FIS FISHRIES FPT FOOD PROCESSING & TECHNOLOGY FRS FORENSIC SCIENCE FSC FOOD SCIENCE GOG GEOLOGY GOP GEOGRAPHY ICV INDUSTRIAL CHEMISTRY/VOCATIONAL) IFF INDUSTRIAL FISH & FISHERIES IFT INFORMATION TECHNOLOGY IMBI INDUSTRIAL MICROBIOLOGY INC INDUSTRIAL CHEMISTRY INTO INSTRUMENTATION MCB MICROBIOLOGY MTH MATHEMATICS PCH PETROCHEMICAL SCIENCE PHY PHYSICS SDT SEED TECHNOLOGY STS STATISTICS ZOO ZOOLOGY







### Tabulation Register of M.A.II (Marathi) SEM IV Summer 2023









### Tabulation Register of M.Com.II Sem IV Summer 2023

\$\frac{\text{Sub7}}{\text{Sub9}}\$\$\frac{\text{Sub9}}{\text{Sub10}}\$\$\frac{\text{Sub10}}{\text{Sub10}}\$\$\frac{\text{Sub10}}{\text{Sub12}}\$\$\frac{\text{Sub10}}{\text{Sub12}}\$\$\frac{\text{Sub10}}{\text{Sub12}}\$\$\frac{\text{Sub12}	a/cg-Gr Div
25004 VRUSHAEH KAWADUN DHAWALE 4031 XMF 34 19 C 5 4035 XMP 27 19 9414257 2025 10 C 5 4037 XMF 38 19	Div
000	P 4 FAIL B 6 210 5.00 20
0.00  Div Marks (1):- 9.25/ 20/G- 0 (2):- 0.00/ 20/G- 0 (3):- 5.73	
RESULT STATISTICS FOR THE COLLEGE	
Total Fresh Exm Boys Girls Division % Result WithHeld Failure	9,
Appeared 85 85 0 39 46 I 16 By Office W/O 0 Deleted 0  Description 18  Description 18	
Part. 9/4 78.82 78.82 0.00 69.23 86.95 III 0 Unfair Merra W/U 0	5
By ATET No WIA 49	
Subjectivise Statistice Of Appeared And Pass W Counts	
4031: 73/85 85.88%, 4035: 80/85 94.12%, 4036: 80/85 94.12%, 4037: 80/85 94.12%,	
SCI ST OBC	ota)
Appended 186 11  Passed 10 8 - 24 1 07 14 21 27  Roused 50 90 05 - 01 03 00 04 04 12 11	£300 1
M/F M 3 4 2 8 18 23 394	46
1 0000 Per 186 11	40
Appended 1 8 2 4 1 07 14 21 27	170
Pased 20 00 04 04 12 11	124
00 04 - 01 03 00 04 04 12 11	1
01.00 6090	
( part)	

Co-ordinator
IQAG
Indira Mahavidyalaya
Kalamb



## **Tabulation Register of Academic Session 2021-22**

### Tabulation Register of B.A.III Sem VI Summer 2022

Sant Gad	dge Baba Am	nravati l	University					B.A.		Tabulatio			MMER 2022					Date : 06/ Page No:		
Roll No. 1	Code & Nam Name of the Cen CatClg	Candio	late W/	H Si arks Si Si Si Si	nd Commu ub1 ub3 ub5 ub7 ub9 ub11	erce Coll	ege, l	KALAM	В	G.P.	G	Grade	Sub2 Sub4 Sub6 Sub8 Sub10 Sub12			G.P.		Out Of 500	Aggr Total Result	Div.
21AA52079	3 UMESH F	RAMRAG	OJI WAGDE		001		25	19		0 10		FO	1011	41	20	5 10	СО	272	FAIL	
	414 0414	М	M		052 114		32 16	19 20	24	4 10 0 10		PO	1024	36	20	4 10	PO			
								RES	ULT ST	ATISTICS	S FC		5th sem : 7.95 / 2	0	6th sem : 5.9	9 / 20				
		Total	Fresh	Exm	Boys	Girls	Div	ision	%			It With		Eni	lure					
	Appeared	115	115	0	60	55		st	52.86			ffice W			leted	0				
	Pass	71	71	0	45	26		nd	8.88				on W/T 0		th Exemption					
	Pass %	61.74	61.74	0	75.00	47.27		rd	0	L	Infa	ir Mea	ns W/U 0		er Exemption	12				
	. 333 70	01.74			tistics Of								o W/E 1							
			102	1	67	23 3	4.33													
			102				6.41													
			100	1	115	67 5	8.26													
			101				4.78													
			105				3.45													
			102				1.43													
			1114				1.11													
			111				5.24													
			102				0.00													

1001 ENGLISH 1011 MARATHI 1012 HINDI 1013 SUPPLEMENTARY ENGLISH 1014 URDU 1015 SANSKRIT 1016 PALI & PRAKRIT 1021 HISTORY 1022 ECONOMICS 1023 PHILOSOPHY 1024 SOCIOLOGY 1025 POLINGAL SCIENCE 1026 COMMUNITY DEVELOPMENT & EXTENSION 1027 CO-OPERATION 1028 RASHTRA SANT TUKODJI THOUGHTS 1026 POLINDATION OF LIBRARY & INFORMATION SCIENCE 1030 HUMAN RIGHT 1039 RURDU EVECTOMENT 1032 PUNICHOAL HISTORY IN 1034 PURBLIC ADMINISTRATION 1015 ENGLISH LIBERTURE 1032 MARATHI LITERATURE 1035 HINDI LITERATURE 1034 URDU LITERATURE 1035 SPALI & PRAKRIT LITERATURE 1035 SANSKRIT LITERATURE 1037 PERISAN LITERATURE 1035 FOR LITERATURE 1035 PALI & PRAKRIT LITERATURE 1035 SANSKRIT LITERATURE 1037 PERISAN LITERATURE 1131 FOR LITERATURE 1035 PALI & PRAKRIT LITERATURE 1035 SANSKRIT LITERATURE 1035 PALI & PRAKRIT LITERATURE 1035 SANSKRIT LITERATURE 1035 PALI & PRAKRIT LITERATURE 1035 PALI & PRAKRIT LITERATURE 1035 SANSKRIT LITERATURE 1035 PALI & PRAKRIT LITERATURE 1035 PALI





### Tabulation Register of B.Com. III Sem VI Summer 2022

Sant Gadge Baba An	nravati Ur	niversity				B.CON			n Registe STER-VI)		ER 2022			Date: 12/ Page No:		
College Code & Nam Roll No. Name of the EnRoll No. Cen CatClg	Candida	te W/H	Su Su Su Su Su	nd Comme ib1 ib3 ib5 ib7 ib9 ib11	erce Coll	ege, KALAN	ИВ	G.P.	Grade	Sub- Sub- Sub- Sub- Sub- Sub-	4 6 8 10		G.P.	Mark Obt. Out Of 600 Grade	Aggr Total Result	Div
						RE	SULT STA	ATISTICS	FOR THE	COLL	EGE					
	Total	Fresh 8	Exm	Boys	Girls	Division	96	R	esult Witl	hheld		Failure				
Appeared	45	45	0	24	21	1st	37.77		y Office V		0	Deleted	0			
Pass	30	30	0	13	17	2nd	28.88		t Tabulat			With Exemption	15			
Pass %	66.66	66.66 Subjectwis	0 se Stat	54.16 tistics Of A	80.95 Appeared	3rd I And Pass	%	B	nfair Mea y Enroll N y ATKT N	lo W/E	0					
		1001		45	33 7	3.33										
		1011				6.67										
		3061		45	38 8	4.44										
		3062				6.67										
		3063				5.56										
		3066				3.33										

1001 English 1011 Marathi 1012 Hindi 1013 Supplementary English 1014 Urdu 1015 Sanskrit 1016 Pali & Prakrit 3061 Management Accounting 3062 Economics Of Development 3063 Company Law 3064 Process Business-II 3065 Co-operative Business-II 3066 Indian Insurance System-II 3067 Indian Banking System-II 3068 Internet & Www-II 3069 E-Commerce-II







### Tabulation Register of B.Sc. III Sem VI Summer 2022

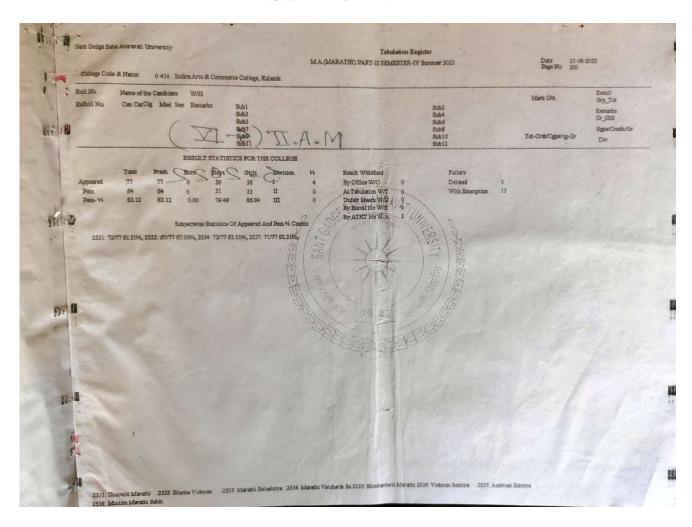
College Code & Nan	ne:-0	414 - Indira	Δrts ar	nd Comm	erce Colle			SEMESTER-VI) Summer	2022			Page No:2		
Roll No. Name of the Mother's Na EnRoll No. Cen CatClg	e Candid ame	ate W Ren	I/H Si narks Si Si Si	ub1	erce come	-Se, INLA	VID.	Sub3 Sub4 Sub6 Sub1 Sub1 Sub1	4 5 3 0			Mark Obt, 450	Aggr Total Result	Div
						RE	SULT STAT	ISTICS FOR THE COLLE	GE					
	Total	Fresh	Exm	Boys	Girls	Division	%	Result Withheld		Failure				
Appeared	126	126	0	66	60	1st	21.50	By Office W/O	0	Deleted	0			
Pass	123	123	0	63	60	2nd	76.12	At Tabulation W/T Unfair Means W/U		With Exemption	42			
Pass %	97.62	97.62 Subjectv	0 vise Sta	95.45 tistics Of	100.00 Appeared	3rd And Pass	%	By Enroll No W/E By ATKT No W/A	1					
		MTH	ĺ	26	26 10	00.00								
		PHY		56	51 9	1.07								
		CHE				2.92								
		CPS				5.88								
		ETC				6.25								
		BOT				5.12								
		ZOO	9	67	64 9	5.52								

APC APICULTURE BCM BIOCHEMISTRY BFM BIO INFORMATICS BOT BOTANY BSP BIOLOGICAL TECH. & SPEC.PREP. BTC BIOTECHNOLOGY CHE CHEMISTRY CPA COMPUTER APPLICATION CPM COMPUTER MAINTAINANCE CPS COMPUTER SCIENCE CPY COMPUTER APPLICATION (VOCATIONAL) ETC ELECTRONICS (INSTRUMENTATION) EVE SENVIROMENTAL SCIENCE FIS FISHRIES FPT FOOD PROCESSING & TECHNOLOGY FRES FORENSICS SCIENCE FOR GEOGRAPHY (VI NIDUSTRIAL CHEMISTRY) VOCATIONAL) ET INDUSTRIALA MICROBIOLOGY INC INDUSTRIAL CHEMISTRY INT INSTRUMENTATION MCB MICROBIOLOGY MTH MATHEMATICS PCH PETROCHEMICAL SCIENCE PHY PHYSICS SDT SEED TECHNOLOGY STS STATISTICS 2002 ZOOLOGY





### Tabulation Register of M.A.II (Marathi) Sem IV Summer 2022







### Tabulation Register of M.Com. II Sem IV Summer 2022

II No. Roll No.	Name of the Cand	14 Indira Arts & didste W/H fied Sex Remark								Sub2 Sub4 Sub6 Sub8				rk Obt.	Result Grp_Tot Remerks Cr_GIS Sgpa/Credit/Gr
		1:00	Sub Sub							Sub10 Sub12	To S	11 00	(2)	11 60	Div
29551 15103522	WRUSHABH M	MANIK RAMEKA M M	R 403		38 43	20 18		B+ 7		4035 4037		35 36	18	C S B 6	PASS 227 6:00 20
							- S 3 3	1-11	RA	- 8.50/	20/G-0	(2):- 9.00 / 3	10/G-0 C	7.63 n:-7.00/20/G-0	I-D (4):- 6.00/ 20/G- 0
29552 134302.68		BADAS JAMBHU	1KAR 403	A CONTRACTOR OF THE PARTY	AF 36 AF 32	20 18	818A	B P C P	A A	1	XMP	22 24	18 19	P 4 P 4	FAIL 189 4.75 20
								Sil	Div 1	(1):- 9.25/	20/G- 0	(2):- 9.50/	10/G-0 (3	0.00 5):- 0.00 / 20/G- 0	(4):- 4.75 / 20/G- 0
29553 16424365		NESH CHAUDH	ARI 40	31	45 37	20 19	7	B		4035 4037		42 40	19 19	B+ 7 B 6	PASS 241 6.50 20
2									Div Marks	(1):- 9.25/	20/G- 0	(2):- 9.00 / 3	10/G-0 (3	8.13 n:-7.75/20/G-0	I-D (4):- 650/ 20/G-0
		RESUL	T STATISTIC	S FOR THE	COLLEGE				1	20					
Appeared	93	Fresh Exm 93 0 68 0	Boys 49 33	Girls 44 35	Division I	7 0	Result WithE By Office W/ At Tebulation Unfair Means	O W/T	0 <		Failure Deleted With Exem	o ption 25			
Pass Pass-%	00	73.12 0.00	67.35	79.55	ш	0	By Enroll No	W/E	17						
M 4031:	74/93 79.57%, 403	Subjectwis is: 70/93 75.27%, 4	e Statistice Of . 036: 83/93 89.2	Appeared An 5%, 4037: 70	d Pass % Count 593 81.72%,	5									
1															





## **Tabulation Register of Academic Session 2020-21**

### Tabulation Register of B.A.III Sem VI Summer 2021

Sant Gadge Baba Ar College Code & Nan			a Arts a	nd Comm	erce Coll		PART-III(	abulation SEMESTE			.021			Date : 28/ Page No:		
Roll No. Name of the	e Candid	ate W/	'H Si arks Si Si Si	ub1 ub3 ub5 ub7 ub9 ub11	cree con	ege, iviori	VID	G.P.	Grade	Sub2 Sub4 Sub6 Sub8 Sub10 Sub12			G.P.	Mark Obt. Out Of 500 Grade	Aggr Total Result	Div
						RE	SULT STA	ATISTICS F	FOR THE	COLLEC	GE.					
	Total	Fresh	Exm	Boys	Girls	Division	%	Res	sult With	held		Failure				
Appeared	71	71	0	20	51	1st	83.09	Ву	Office V	1/0	0	Deleted	0			
Pass	63	63	0	19	44	2nd	5.63		Tabulati		177	With Exemption	8			
Pass %	88.73	88.73	0	95	86.27	3rd	0		fair Mea		-	22				
		Subject	wise Sta	atistics Of	Appeare	d And Pass	%		Enroll N ATKT No							
		105	2	39	39 1	00.00										
		102				00.00										
		102	2	14	13 9	2.86										
		111	4	9	9 1	00.00										
		100	1	71	68 9	5.77										
		101	1	71	71 1	00.00										
		111	1	42	42 1	00,00										
		111				00.00										
		102				96.97										
		102	1	15	11 7	73.33										

1001 ENGLISH 1011 MARATHI 1012 HINDI 1013 SUPPLEMENTARY ENGLISH 1014 URDU 1015 SANSKRIT 1016 PALI & PRAKRIT 1021 HISTORY 1022 ECONOMICS 1023 PHILOSOPHY 1024 SOCIOLOGY 1025 POLITICAL SCIENCE 1026 COMMUNITY DEVELOPMENT & EXTENSION 1027 CO-OPERATION 1028 RASHTRA SANT TUKDOJI THOUGHTS 1029 FOUNDATION OF LIBRARY & INFORMATION SCIENCE 1030 HUMAN RIGHT 1031 RURAL DEVELOPMENT 1032 FUNCTIONAL HINDI 1034 PUBLIC ADMINISTRATION 1051 ENGLISH LITERATURE 1052 MARATHI LITERATURE 1053 HINDI LITERATURE 1054 MARATHI LITERATURE 1055 HOURD LITERATURE 1055 PALI & PRAKRIT LITERATURE 1056 ANSKRIT LITERATURE 1057 PERISAN LITERATURE 1057 PERISAN LITERATURE 1057 HOURD LITERATURE





### Tabulation Register of B.Com.III Sem VI Summer 2021

Sant Gadge Baba Ar	nravati L	Iniversity				B.CO		abulation Re II (SEMESTER	0		R 2021			Date : 27		
College Code & Nan Roll No. Name of the EnRoll No. Cen CatClg	e Candid	ate W/I	H Si arks Si Si Si	nd Commouble ub1 ub3 ub5 ub7 ub9 ub11	erce Coll	ege, KALAI	MB	G.P. Gr	rade	Sub2 Sub4 Sub6 Sub8 Sub10 Sub12			G.P	Out Of 600	Aggr Total Result	Div
						RE	SULT STA	ATISTICS FOR	R THE	COLLEG	GE					
Appeared Pass Pass %	Total 47 46 97.87	Fresh 47 46 97.87 Subjectv	Exm 0 0 0 wise Sta	Boys 24 23 95.83 atistics Of	Girls 23 23 100 Appeare	Division 1st 2nd 3rd d And Pass	% 85.10 12.76 0	Result By Oft At Tab Unfair By En	t With fice W bulation r Mea roll N	held	0 0 0	Failure Deleted With Exemption	0			
		1001 1011 3061 3062 3063 3066	1 1 2 3	47 47 47 47 47	47 1 47 1 47 1 47 1 47 1	07.87 00.00 00.00 00.00 00.00 00.00										

1001 English 1011 Marathi 1012 Hindi 1013 Supplementary English 1014 Urdu 1015 Sanskrit 1016 Pali & Prakrit 3061 Management Accounting 3062 Economics Of Development 3063 Company Law 3064 Process Business-II 3065 Co-operative Business-II 3066 Indian Insurance System-II 3067 Indian Banking System-II 3068 Internet & Www-II 3069 E-Commerce-II







### Tabulation Register of B.Sc.III Sem VI Summer 2021

Sant Gadge Baba A	mravati l	Iniversity				B.Sc	Tabı . PART-III (SI	ulation R	_						Date : 27/0 Page No:3		
College Code & Nar Roll No. Name of th	e Candid	ate \	N/H Su	ıb1	erce Coll	ege, KALAI	МВ			Sub2							
Mother's N EnRoll No. Cen CatClg			Su	ib3 ib5 ib7 ib9 b11						Sub4 Sub6 Sub8 Sub10 Sub12					Mark Obt. 450	Aggr Tota Result	Div.
94141 AKSHAY NIMSAR VAISHA			MT		30 22		33	57	15	PHY	36	20	50		298 173	PASS 4 / 2700	
414 0 41 First Sem - 298 / 450	4 E	M Second	Sem - 23	38 / 450	Т	hird Sem -	339 / 450		Forth	Sem - 220 / 450	)	Fift	h Sem -	341 / 450		Firs	st Division
						RE	SULT STATI	STICS FO	R THE	COLLEGE							
Appeared Pass Pass %	Total 163 160 98.15	Fresh 163 160 98.15 Subject	Exm 0 0 0 wise Stat	Boys 83 82 98.79 cistics Of	Girls 80 78 97.5 Appeared	Division 1st 2nd 3rd d And Pass	% 96.93 1.22 0	By O At Ta Unfa By Er	ir Mear Iroll No		D	ailure eleted /ith Exe	mption	0 3			
		PH CP: ETC BO ZOC MTI CH	S C T 1 O 1 H	26 26 108 1 108 1	26 10 26 10 105 9 108 10 29 10	00.00 00.00 00.00 7.22 00.00 00.00											

APC APICULTURE BCM BIOCHEMISTRY BFM BIO INFORMATICS BOT BOTANY BSP BIOLOGICAL TECH. & SPEC.PREP. BTC BIOTECHNOLOGY CHE CHEMISTRY CPA COMPUTER APPLICATION CPM COMPUTER MAINTAINANCE CPS COMPUTER SCIENCE CPV COMPUTER APPLICATION (VOCATIONAL) ETC ELECTRONICS (INSTRUMENTATION) EVS ENVIROMENTAL SCIENCE FIS FISHRIES FPT FOOD PROCESSING & TECHNOLOGY FRS FORENSIC SCIENCE FSC FOOD SCIENCE GOG GEOLOGY GOP GEOGRAPHY ICV INDUSTRIAL CHEMISTRY(VOCATIONAL) IFF INDUSTRIAL FISH & FISHERIES IFT INFORMATION TECHNOLOGY IMBI INDUSTRIAL MICROBIOLOGY INC INDUSTRIAL CHEMISTRY INT INSTRUMENTATION MCB MICROBIOLOGY MTH MATHEMATICS PCH PETROCHEMICAL SCIENCE PHY PHYSICS SDT SEED TECHNOLOGY STS STATISTICS ZOO ZOOLOGY







## Tabulation Register of M.A.II (Marathi) Sem IV Summer 2021

Roll No.	Cen CatCig 1		W/H Remarks		ub]				71/		1000	6		Meri	k Obt.	Result Grp_Tot
Bukun Ma				St	ub3 ub5						Sub/ Sub/	1	mo.			Remarks Cr_GIS
	-	TI	-00	S	ub7 ub9	- A					Subs Subs	10		Tot-Cri	d/Cgps/cg-Gr	Sept/Credit/Gr
71127	VISHAL MILI	ND KAWA	DE		531	64		19	A+ B+	9 0	10 2532 10 2537		58	17/	A 8	A+ 9 PI
	414 0414	м м		-	354	54		18	Вт	, 0	10 2337		-		79	7.75 20
		7													7.74	I-D
1										DIV M	rks (1):- 8.2	0/ 20/3-0	(2):- 7.45	/ 20/0-0 (3	7:-7.55/20/3-	0 (4):-7.75/ 20/3-
		R	ESULT S	STATISTIC	S FOR THE	COLLEGE				14-	1					
	Total F			Boys	Girls	Division	96	Result Wi	rhHeld	200		Faihre				
			0	25	42	I	/11	By Office		0		Deleted	metion			
Annered							600			0						
Appeared Pass	67		0	25	42	I		At Tabula				With Exe	i puus	1000		
Pars Vess-16	100.00	100.00 Subje	0.00 ectwise St	100.00	100.00 Appeared Ar	III nd Pass % Co	unts (	At Tabula Unfair Ma By Execut By ATKT	No W/E	00						
Pars Vess-16	67 100.00	100.00 Subje	0.00 ectwise St	100.00	100.00 Appeared Ar	III nd Pass % Co	unts (	Unfair Me By Enroll	No W/E	00						
Pana has-Ni	67 100.00	100.00 Subje	0.00 ectwise St	100.00	100.00 Appeared Ar	III nd Pass % Co	unts (	Unfair Me By Enroll	No W/E	00						
Pana has-Ni	67 100.00	100.00 Subje 2: <i>11/1</i> 7 100	0.00 ectwise St	100.00	100.00 Appeared Ar	III nd Pass % Co	unts (	Unfair Me By Enroll	No W/E	00						
Pars 16 85 65 65 85005	67 100.00 1/67 100.00%, 253	100.00 Subje 2: <i>11/1</i> 7 100	0.00 ectwise St 0.0094, 25	100.00	100.00 Appeared Ar	III nd Pass % Co	unts (	Unfair Me By Enroll	No W/E	00		WW WIND				
Pars 16 85 65 65 85005	67 100.00 100.00%, 253 A 414 MANUUSE 414 0.41	Subject 100 Subjec	0.00 ectwise St 0.0094, 25	100.00 testistics Of .	100.00 Appeared Ar	III nd Pass % Co	unts (	Unfair Me By Enroll	No W/E	00						
Part 16 65 65 65 65 65 65 65 65 65 65 65 65 65	67 100.00 107 100.00%, 253 A 414 MANUUSE 414 0.43	Subje 2: 67/67 100	0.00 ectwise St. 0.00%, 25.	100.00 testistics Of .	100.00 Appeared Ar	III nd Pass % Co	unts (	Unfair Me By Enroll	No W/E	00						





### Tabulation Register of M.Com. II Sem IV Summer 2021

College Code & Name: 0 414 Indira Arts & Comm		Sub2	Mark Obt.	Result Grp_Tok, Remarks
Roll No. Name of the Candidate Will  ErRoll No. Cen Cat Cig Med Sex Remarks	Sub1 Sub3	Sub4 Sub6		Cr_GIS . Sgpa/Credit/Gr
	Sub5 Sub7 Sub9	Sub10 Sub10 Sub12	Tot-Criti/Cgps/cg-Gr	Div PASS
72744 VISHAL BAPURAO WAGHMARE	Sub11 40 18 4031 40 19	B 4035 A 4037	46 19 B+ A	8 274
16414402 414 0 414 M M	4036 54	MILLER	394	7.25 20 1-D 1-0 (4):-7.25/ 20/3-0
	relia M	Div Marks (1):- 6.50/ 20/0-0	(2):-8:00/ 20/0-0 (3):-10:00/ 20/0	-0 (4):-7.257 23-0
PESIT T STA	ATISTICS FOR THE COLLEGE	ARA MAR		1
Total Fresh Exm Bo	oys Girls Division %	Result WithHeld  By Office W/O		
	13 00	At Tabulation W/T	zemption 0	
Appeared 103 103	43 60 11 14 10	Tinfeir Mems W/U	6 10	
Appeared 103 103 0	43 60 II 00.00 III 0	Unfair Means W/U By Erroll No W/E	LE C	1011
Pess 103 103 0 Pess-96 100.00 100.00 0.00	100.00 100.00 III 0	Tinfeir Mems W/U	F R 2	
Pess 103 103 0 Pess-96 100.00 100.00 0.00	100.00 III 0 0 0 0 0 0 0 0 0 0 0 0 0 0 0	Unfair Means W/U By Erroll No W/E	JE R	
Pass 103 103 0 105 Pass-% 100.00 100.00 0.00	100.00 100.00 III 0	Unfair Means W/U By Erroll No W/E	JE 2	
Pess 103 103 0 Pess-96 100.00 100.00 0.00	100.00 III 0 0 0 0 0 0 0 0 0 0 0 0 0 0 0	Unfair Means W/U By Erroll No W/E	A Ra	
Pess 103 103 0 Pess-96 100.00 100.00 0.00	100.00 III 0 0 0 0 0 0 0 0 0 0 0 0 0 0 0	Unfair Means W/U By Erroll No W/E	JE RON	
Pess 103 103 0 Pess-96 100.00 100.00 0.00	100.00 III 0 0 0 0 0 0 0 0 0 0 0 0 0 0 0	Unfair Means W/U By Erroll No W/E	JE RO	
Pess 103 103 0 Pess-96 100.00 100.00 0.00	100.00 III 0 0 0 0 0 0 0 0 0 0 0 0 0 0 0	Unfair Means W/U By Erroll No W/E	JE 2	
Pess 103 103 0 Pess-96 100.00 100.00 0.00	100.00 III 0 0 0 0 0 0 0 0 0 0 0 0 0 0 0	Unfair Means W/U By Erroll No W/E	A Ka	
Pess 103 103 0 Pess-16 100.00 100.00 0.00	100.00 III 0 0 0 0 0 0 0 0 0 0 0 0 0 0 0	Unfair Means W/U By Erroll No W/E	A Ra	
Pess 103 103 0 Pess-96 100.00 100.00 0.00	100.00 III 0 0 0 0 0 0 0 0 0 0 0 0 0 0 0	Unfair Means W/U By Erroll No W/E	JE 2	

Co-ordinator
IQAG
Indira Mahavidyalaya
Kalamb



## **Tabulation Register of Academic Session 2019-20**

### Tabulation Register of B.A.III Sem VI Summer 2020

Sant Gadge Baba Ar College Code & Nan			a Arts a	nd Comm	arca C		. PART-III	abulation Registe				Date : 25/ Page No.		
Roll No. Name of the	e Candid	ate W	/H Si arks Si Si Si	ub1 ub3 ub5 ub5 ub7 ub9 ub11	ierce Ci	ollege, KALAI	VID	G.P. Grade	Sub2 Sub4 Sub6 Sub8 Sub10 Sub12		G.P.	Mark Obt. Out Of 500 Grade	Aggr Total Result	Div.
						RE	SULT ST	ATISTICS FOR THE	COLLEGE					
	Total	Fresh	Exm	Boys	Girl	s Division	96	Result Witl	nheld	Failure				
Appeared	75	75	0	33	42	1st	97.33	By Office V	V/O 0	Deleted	0			
Pass	73	73	0	33	40	2nd	0	At Tabulat		With Exemption	1			
Pass %	97.33	97.33	0	100	95.2	3 3rd	0	Unfair Mea						
		Subject	wise Sta	itistics Of	Appea	red And Pass	5 %	By Enroll N By ATKT N	lo W/E 0 o W/A 24					
		111	4	22	22	100.00								
		102	1	17	15	88.24								
		111	3	29	28	96.55								
		102	2	18	17	94.44								
		111	1	19	19	100.00								
		100	1	75	73	97.33								
		101		75	73	97.33								
		105		43	43	100.00								
		102		39	38	97.44								
		102	5	38	38	100.00								

1001 ENGLISH 1011 MARATHI 1012 HINDI 1013 SUPPLEMENTARY ENGLISH 1014 URDU 1015 SANSKRIT 1016 PALL & PRAKRIT 1021 HISTORY 1022 ECONOMICS 1023 PHILOSOPHY 1024 SOCIOLOGY 1025 POLITICAL SCIENCE 1026 COMMUNITY DEVELOPMENT & EXTENSION 1027 CO-OPERATION 1028 RASHTRA SANT TUKDOJI THOUGHTS 1029 FOUNDATION OF LIBRARY & INFORMATION SCIENCE 1030 HUMAN RIGHT 1031 RURAL DEVELOPMENT 1032 FUNCTIONAL HINDI 1034 PUBLIC ADMINISTRATION 1051 ENGLISH LITERATURE 1052 ANARATHI LITERATURE 1055 ANDRIU TERATURE 1054 URDU LITERATURE 1055 ANARATHI LITERATURE 1056 ANARATHI LITERATURE 1056 ANARATHI LITERATURE 1056 ANARATHI LITERATURE 1056 ANARATHI LITERATURE 1057 ENGLISH LITER





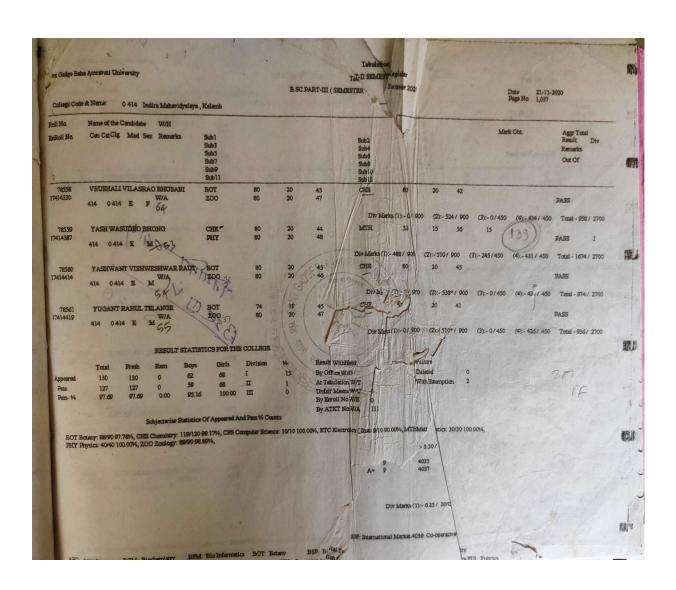
### Tabulation Register of B.Com.III Sem VI Summer 2020

					B.COM. PART-	III SEMESTE	R-VI Sum	mer 2020		P	ome 26-11-7 Page No. 1,193	
otto-	College Code		te College, Kalan	nb.			-			Mark	Obt.	Result Grp Tot
	Roll No. EnRoll No.	Name of the Candidate W/H Cen CatCig Med Sex Remarks	Sub1 Sub3 Sub5 Sub7					Sub2 Sub4 Sub6 Sub8			h/Capa/cz-Gr	Remarks Cr_GIS Seps/Credit/Gr
			Sub9 Sub11					Sub10 Sub12	A BANK	100-010	nogpact.co	Div
1000	-	SWATI DNYANESHWARPENDAM	1001	35	80	A+ !		1011	36	08	A+ 9 A+ 9	PA
LOUGH	75463 17414293	SWAILDNIANESHWARPENDALL	3051	66	19	THE RESERVE OF THE PARTY OF THE	9	3062	65	19	A+ 9	513
BROOM I	1144400	414 0414 M F	3063 17	66	19		9	3066	us.			9.00 20
		( Trusc ) Tri.	3057	64	19	A					6.84	I
				-	(1):- 6.60/ 20/G-0	(2):- 6.40 / 2	20/G-0	(3):- 6.00+/20/G-0	(4):- 6.25 / 20/0	3-0 (5):	-680/20/G-0	(6):-9:00/20/G-(
				DIA WERE					38	09	0 10	P.A
1000	76464	VAIBHAV DNYANESHWAR PANNASE	1901	38	09		10	1011	65	19	A+ 9	525
2724.00	17414463	W/A	/3061	69	19	A+		3066	66	19	A+ 9	9.10 20
		414 0414 M M	3063 3067	66	19	A+					3.31	9.10 20
			300			All		The state of the			-0.00/ 20/G-0	(6):- 9.10 / 20/G-
	THE PARTY			Div Mark	cs (1):- 5.25 / 20/G- 0	5.50/	20/G-0	(3):- 0.00/20/G-0	(4):-0.007 2010	3-0 (3).		1.
				36	08	A+	9	1011	38	09	O 10 O 10	PA PA
October 1	76465	VISHAL PURUSHOTTAMRAO	1001 3061	67	18	Hell Carlotte and the	9	3062	70	20	A+ 9	524
SCHAPE	17414323	TANDULKAR W/A	3063	66	19		9 0	3066	- 00	NE OF		9.25 20
		The same of the sa	3067	69	19		1 1/1/11				263	- water
				Die Mer	ks (1):- 0.00 / 20/G- 0	(2):-650/	20/G-0	(3):- 0.00 / 20/G- 0	(4):- 0.00 / 20/0	3-0 (5):	-0.00/ 20/G-0	(6):- 9.25 / 20/G-0
				Dio ma				1011	36	80	A+ 9	PA
	The state of	VRUSHABH ARUNRAO MESHRAM	1001	36	08		9	3062	64	19	A+ 9	500
	76466 17414313	W/A	3061 3063	65 65	18	A+	9	3066	65	18	A+ 9	9.00 20
1742120	1/414515	414 0414 M M	3067	62	18	A+	9				2.48	
								m. 20212003 0	(6)-000/200	3-0 (5):		(6):-9.00 / 20/G-0
				Div Ma	rics (1):- 0.00/ 20/G- 0	(2):- 5.85/	/ 20/G- 0	(3):- 0.00 / 20/G- 0	(4) 4.00			
			The state of			4						
		RESULT STATE	ISTICS FOR TH	E COLLEGE				Failure				
	1000	Krm Boys	s Girls	Division	200	it WithHeld	0	Deleted	0			
		Total Press	11	1		shular DV/T		With Exer	mption 0			
	Appeared	28 28 0 17		п		ir Mesns W/U						
	Pass	200.00 0.00 100	0.00. 100.00	ш	By	brall No W/E						
	Pess- %	The state of the s			By J	TKT No W/A	26					
		Subjectwise Statistic	ce Of Appeared A	and Pass % Co	LEYES							
		Surject 2041: 2	8/28 100.00%, 30	62: 28/28 100.0	00%, 3063: 28/28 100.0	014, 3066: 28/2	8 100.00%	, 3067: 28/28 100.00%,				
	100	Subjectwise Statistics: 28/28 100.00%, 3051: 30/28 100.00%, 3051: 30/28 100.00%, 3051: 30/28 100.00%, 30/28 100.00	4			1						





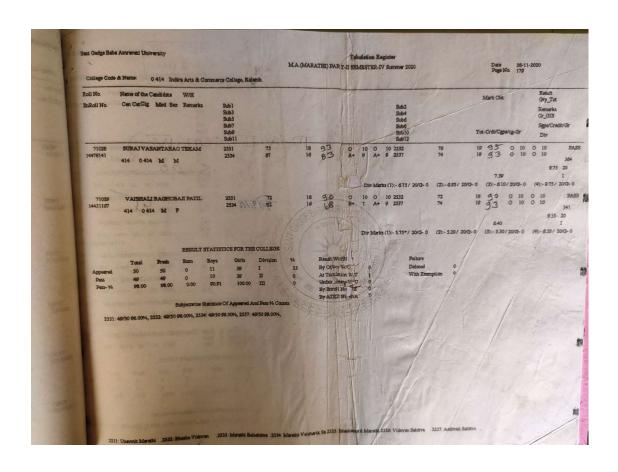
### Tabulation Register of B.Sc.III Sem VI Summer 2020







### Tabulation Register of M.A.II (Marathi) Sem IV Summer 2020







### Tabulation Register of M.Com.II Sem IV Summer 2020

Roll No. Name of the Candidate W/H EnRoll No. Can Cat Clig Med Sex Remarks	Sub1 Sub3 Sub5 Sub7 Sub9 Sub11	n 1,4	Sub2 Sub4 Sub6 Sub6 Sub10 Sub12		Mark Obt.  Tot-Crott/Capa/cg-Gr
71467 VAIBHAV DIPAK KATKOJWAR 15449180 414 0414 M M	4031 69 / 4036 71	19 A.		59 69 .0 (2):-7.50/ 20/G	19 A 8 19 A+ 9 7.38 -0 (3):- 6.75 / 20/G- 0
71468 VAIBHAV SUDHIRRAO ZALKE 14402466 W/A 414 0414 M M	4031 61 4035 68	17 A A A A A A A A A A A A A A A A A A A		0 (2): 32/1 20/0	18 A 8 18 A+ 9 5.13 .0 (3):-0.00/20/G-0
Total Presh Exm B Appeared 44 44 0 2 Peas 42 42 0	OTISTICS FOR THE COLLEGE OTISTICS FOR THE COLL	24 Result With All 11 By Office W 0 At Tabulatio W 0 Unfart Mee: W By Ecrolin AM By ATKI'M			
Subjectivise Stati 4031: 42443 <i>97.671</i> 4, 4035: 42443 97.6714, 4036: 4:	elce Of Appeared And Pass % Court 143 97 67%, 4037: 42/43 97 67%,			术	
The second secon					





## Tabulation Register of Academic Session 2018-19

### Tabulation Register of B.A.III Sem VI Summer 2019

College Code	e & Name: 0 414 Indira Arts & Comme	rce College	Kalamh		BADA	RT-III Summer 10	019		Date Page 1	19-07-2019 No. 1,497
all No.	Name of the Candidate W/H	- Conse				-				
Roll No.	Cen Cat Cig Med Sex Remarks	Sub1				Sub2			III I SM 1	Year II Yes Aggr Tot Result
		Sub3 Sub3				Sub4				Remerks
		Sub7				Sub6 Sub8				Out Of
		Sub9 Sub11				Sub 10 Sub 12				
91724	VIDYA GAJANAN TEKAM	ENG	28		20	MAR	36	28	284	245
\$414166	414 0414 M F W/A W/G	GOP	37 47		25	HEC	35	28		PASS
		PUL	41							150
91725	VIKAS BABARAO SARATE	ENG	32		20	MAR	40	25	276	236+ 258
6414110	414 0414 M M	ECO	54 33		21	MLT	51			PASS
	117 0414 24 24	PSY	33		12	-				150
91726	VIKAS VINOD ARAM	ENG	21	++4	(21.8A)	MRA MAR	35	25	225	71.07
401991	W/A.W/G	ECO	41		130	MLT	35			V.O.No.18 Of 200
	414 0414 M M	POL	43		13/18		3/1			150
91728	VISHAKHA SUBHASH KAMBLE	/ENG	25		20	MAR	45	30	287	PASS
1641430	414 0414 M F	HEC	42		29	POL	53			Zra3
	414 0414 24 7	SOC	-	181		TEL				150
91730	VISHAL NIRANJAN LONBALE	ENG	XMP 19		20.	MAR	XM.F 27	25	203	FAIL
11414165	414 0414 M M	ECO SOC	XMF 37			POL	XMF 35			
1	914 0 414 102 20	300	ADLT 4	1		153 31				150
91733	VRUNDA PURUSHOTTAM	ENG	2		20	MAR	42	25 27	249	223 ** PASS
1641454	SHIVARKAR W/A W/G	MLT	4		1	PSY	25			V.O.No.18 Of 200
	414 0414 M F	soc		-						150
	RESULT STATIS	TO TOP	THE COLLS	LCVR.						
					Remit W	ithHeld		Failure		
1000	Total Fresh Emm Boys	Giris 68	1	OI V				Deleted 0		
Appeared	120 120 14	35	п			ation W/T 0		With Exemption 77		1 AC
Pans-%	49 49 0 38.89 38.89 0.00 24.14	51.4	7 III			lems W/U 0				My.
						I No W/A 25				(8)
	Subjectwise Statistice	Of Appears	ed And Pass 9	Counts						
- PCO	Subjectwise Statistics 27/32 84 38%, ENG: 60/126 47.62%, GOP: 28/	32 87.50%,	HEC: 48/52	92.31%, E	ES: 21/34 61.76%, M	AR: 111/126 88.1	0%, MLT : 36	09 32 17%, POL : 30 09 72 40	1	
DSV - 1	12/25 48.00%, SOC : 44/65 67.69%,	-								





### Tabulation Register of B.Com.III Sem VI Summer 2019

Roll No.         Name of the Candidate         W/H           SmRoll No.         Cen Cat Cig Med Sex Remarks         Sub1 Sub3 Sub4 Sub4 Sub4 Sub5 Sub6 Sub6 Sub7 Sub9 Sub10 Sub10 Sub11 Sub12           S2121         VIKRANT WAMAN BAWANE         ENG 09 **3 13 MAR 12 14 Sub12 Sub12 Sub12 Sub12 Sub12 Sub12 Sub12 Sub12 Sub12 Sub13 Sub12 Sub13 Sub14 Sub14 Sub15 Sub12 Sub15	111 Year	I Year II Yea Aggr Total Result Remarks Out Of
Sub3   Sub4   Sub5   Sub6   Sub5   Sub6   Sub7   Sub8   Sub7   Sub8   Sub17   Sub8   Sub10   Sub10   Sub10   Sub11   Sub11   Sub12   Sub10   Sub11   Sub12   Sub10	332	Out Of
Sub	332	
Sub9   Sub10   Sub10   Sub10   Sub11   Sub12   Sub11   Sub12   Sub12	332	
Sub   1   Sub   12   14	332	
S2121 VIRRANT WAMAN BAWANE   ENG   09 **3   13   MAR   12   28   16414346   414   0 414   M   M   CMA   33   26   BEM   29   FOI   31   28   EEG   24   29   FOI   31   28   EEG   27   EES   26   27   EES   27   EES   27   EES   28   28   28   28   28   28   28   2		
414 0 414 M M BBC 24 29 FOI 31 20 BBC 24 29 FOI 31 20 BBC 25 26 27 27 29 BBS 26 27 29 20 BBS 26 27 29 20 BBS 26 27 20 BBS		PASS V.O.No.18 Of 200
52122 VISHAL ASHOKRAO ADHAL ENG MAF 13 13 MAR MAF 13 14 1414334 CMA MAF 98 28 BKM MAF 26 30 1414334 RD MAF 26 30		180
52122 VISHAL ASHOKRAO ADHAL KNG XMF 13 13 MAR AME 26 30 14414534 CMA XMP 08 28 BEM XMF 26 30	308	334 *
14419399 20 ROT XMF 20		FAIL
414 0414 NO NO BEC NEED TO		18
IBS AND ES		
0AU-II-0	407	378 420 PASS
52123 VISHAL BADURAO WAGHMARE EM		
16414402. 414 0 414 M M BFC 31 28 FOI 30 FOI 31 BS 34		1
11 MAR 15 13	327	PASS
52124 VISHWANATH SURESIMEAD EMG 26 21 BEM 30 28	Y	,
15414389 PANNASE 414 0 414 M M BFC 24 25 28		
MAR XMF 18 15		331 378 FAIL
52125 VIVEK DNYANESHWARRAO UNDE CMA XMF 30 29 BEST XMF 36 28		1
16414299 414 0 414 M M BBC XMF 24 TBS XMP 17		(5)
		34
ORG-INC-2 REM-INC-2		9
ORG-INC - 2 RESULT STATISTICS FOR THE COLLEGE RESULT STATISTICS FOR THE COLLEGE  Result Withfield  Failure	0	
Even Boys Girls 20 By Office W/O 0 Deleter	39	
73 73 0 15 19 II 7 At Tabulation Wil 0		
Per 34 34 000 33.33 67.86 III By Erroll No W/E 0		
PESS-1/6 46.58 46.58 0.00 By ATKT NO W/A 7		
Subjectivise Statistics Of Appeared And Pass % Courts  Subjectivise Statistics Of Appeared And Pass % Courts  Subjectivise Statistics Of Appeared And Pass % Courts  SEDA: 49/73 67.12%, BFC: 62/73 89.93%, CMA: 53/73 72.60%, ENG: 48/73 65.75%, FOI: 47/73 64.36%, IBS: 65/73 89.04%, MAR: 66/73 92.15%,		
744 - 53/73 72.60%, ENG : 48/73 65.73%, PUL: 71/18		





### Tabulation Register of B.Sc. III Sem VI Summer 2019

Ecli No.	Name of the Cen Cat Cla				Aub 1 Aub 3 Aub 3 Aub 5 Sub 7 Sub 9				Sub2 Sub4 Sub6 Sub8 Sub10 Sub12			Ildark Obt	Agg T Result Remark Out Of
ppeared this This-W	Total 115 82 71.30	Fresh 115 82 71.30	RESULT Exm 0 0 0	Boys 53 39 73.58	CHIPIS 62 43 69.35	E COLLEGE Division I II	% 5 7 0	Result WithHeld By Office W/O At Tabulation W Unfair Means W. By Erroll No W/	0 /I 0 /U 0	Failure Deleted With Ex	o emption 31		
			T	% Rc	Pc	Apper passes	- 40 33%	1983 94 85 43 7	The state of the s	Electron	is -	Append + Passed 3 Sult 7 80 Append - Pads -> esult' - 6  Co-sett Appered Pass Resoult	35% >21 (4 (6.67?) - 27
						10 12 14 15 15 15 15 15 15 15 15 15 15 15 15 15				matham		pass result	- 25

Co-ordinator
IQAG
Indira Mahavidyalaya
Kalamb



## Tabulation Register of M.A.II (Marathi) Sem IV Summer 2019

College Code & Name: 0 414 Indira Arts & Co	mmerce College, B	Calamb.					Eller C				
Roll No. Name of the Candidate W/H						-		Mark Obt.		Rendt Crp_Tot	
ErRoll No. Can Cat Cig Med Sex Remarks	Sub1 Sub3 Sub5 Sub7 Sub9 Sub11				Sub2 Sub4 Sub6 Sub8 Sub10 Sub12			Tot-Crot/Cgps	/cg-Gr	Remarks Cr_GES Sgps/Cred Div	
14789 VIDYA RAIARAM SAHARB 17414465 414 0 414 M F	2531 2534	XMLF 50 XMLF 38	19	B+ 7 p 4	O 10 2532 O 10 2537	204F 204P		20 20 0.00 -0 (3):-6.15	P 4	0 10 0 10 5.00 (4):-5.00/	
14790 VISHAL EHIMRAON ONKAR 13414202 414 0 414 M M	2531 2534	XMF 49 XMF 38	20 18	B+ 7	to Marks (1):- 5.35/ 2  O 10 2532  O 10 2537	204F 204P	24	18 17 0.00	P 4 F 0	O 10 A+ 9 4.95 (4):-4.95/	
Total Fresh Exm  Appeared 26 26 0  Pass 8 8 0  Pass 8 8 0  Date: 96 30.77 30.77 0.00	Boys Chris 9 17 3 5 33.33 29.4	I III	% RSSII 2 By C 0 At Ti 0 Unfa	abulation W/T ir Means W/U	0/ 1/ 1/20	sihre seleted Vith Exem	o otion 18				
Subjectwise 9 2531: 26726 100,00%, 2532: 15/26 57.69%, 253	teristice Of Appears 4: 21/26 80.77%, 2:	ed And Pass % C 537: 11/26 42.31	counts								
									7	2/2	





### Tabulation Register of M.Com. II Sem IV Summer 2019

Gelige Bebs Amrewati University  College Code & Name: 0 414 Indire Arts & Comment			OF COMME		etion Regis	ster (CGS) Surmoer 2019		Date 18-07-1 Page No. 241	2019
College Code & Name: 0 414 Indira Arts & Commercial No. Name of the Candidate W/H RRdl No. Can Cat Cig. Meed Sex. Remarks	Sub1					Sub2 Sub4		Mark Obt.	Result Carp_Tot Remarks Cr_CES
	Sub3 Sub5 Sub7 Sub9 Sub11					9.06 9.08 9.010 9.012		Ta-Cra/Cps/q-Gr	Signal Credit/
69106 RAKESHMANIK KAUTAMWAR 403854 414 0 414 E M	4031	44 44	19	B+ B+	7 7	4035 4037	31 7 52/	19 C 5 19 A 8	40% of 1
					Div Marks	(T):- 6.50 / 20/G- 0	(Z):- 675 / 20/G-	0 (3):-650*/20/G-0	(4):- 675 / 20
69109 SHUBHAM SHRIDHAR BHARNE	4031 4036	57 /	19 19	A A	8 8	4035 4037	41 49	19 B+ 7 19 B+ 7	7.50
414 0414 M M				BORN HILLS	TOWN.	s(I):-7.50/ 20/G-0	(2):-7.00*/ 20/0	7.31 -0 (3):-7.25/20/G-0	(4):-7.50 / 2
SOLIO SUMIT RAMHARI GAIRHIYE	4031 4036	45 34	19	B+ C	7 5	4035 4037	34 41	19 C 5 19 B+ 7	4.00
69110 SUMMI W/A 441440 414 0 414 M M			當人	M	1	S (T):- 5.75 / 20/G-0	(Z):- 0.00 / 20/G-	4.38 -0 (3):-5.75*/20/G-0	(4):- 6:00 / 20
VIKEANT BHAVESH KAMBALE	4031	41	19 20	19 B+ B+	7	4035 4037	29 *3 37	20 C 5 19 B 6	70%a
69111 VIKRANT BHAVES	4036			和注	Div Ma	rks (1):- 5.75 / 20/G-0	(2):-6:00/ 20/0	600 3-0 (3):-600/2013-0	1
WAS DESIGNED IN	ATISTICS FOR TH	E COLLEGE				Falher			
Total Fresh Earn B Appeared 16 16 0 Appeared 15 15 0 Pen 93.75 93.75 0.00	oys Girls 8 8 7 8 87.50 100.00	I II III	9% 8- 0 0	Result WithHeld By Office W/O At Tabulation W/ Unfair Means W/ By Erroll No W/ By ATET No W/	E O	Deleted With Ex	emption 1		
Subjectories State 4031: 16/16 100.00%, 4035: 15/16 93.75%, 4036:	istics Of Appeared 1 16/16 100,00%, 403	7: 16/16 100.00	084,						
4031: 16/16 100.00%, 4035: 15/16 22				4410. Tuton	metional Mile	efest. 403d: Co-operative	Managam 4033: Sar	inodirentes R	



